

Global summary of the AIDS epidemic | 2009

Number of people living with HIV

Total 33.3 million [31.4 million—35.3 million] Adults 30.8 million [29.2 million—32.6 million]

Women 15.9 million [14.8 million-17.2 million]

Children (<15 years) 2.5 million [1.6 million–3.4 million]

People newly infected with HIV in 2009

Total 2.6 million [2.3 million–2.8 million]

Adults 2.2 million [2.0 million-2.4 million]

Children (<15 years) 370 000 [230 000–510 000]

AIDS deaths in 2009

Total 1.8 million [1.6 million–2.1 million]

Adults 1.6 million [1.4 million–1.8 million]

Children (<15 years) 260 000 [150 000–360 000]





Global estimates for adults and children | 2009

People living with HIV	33.3 million [31.4 million – 35.3 million]	
New HIV infections in 2009	2.6 million [2.3 million – 2.8 million]	
Deaths due to AIDS in 2009	1.8 million [1.6 million – 2.1 million]	





Regional HIV and AIDS statistics and features | 2009

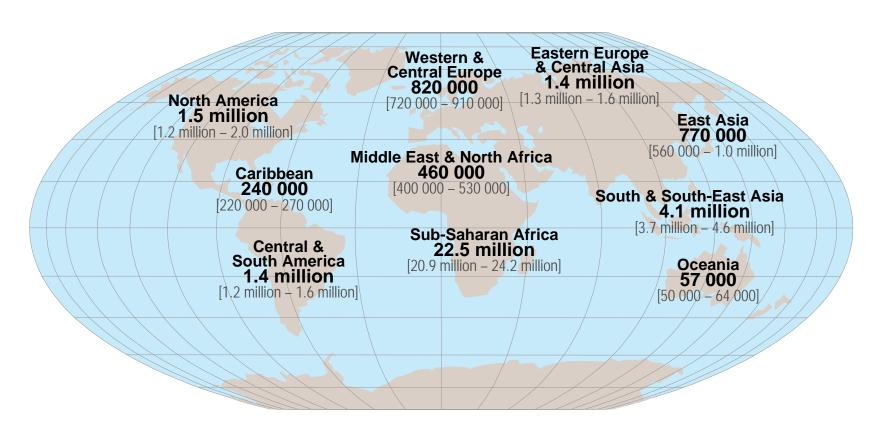
	Adults and children living with HIV	Adults and children newly infected with HIV	Adult prevalence (15–49) [%]	Adult & child deaths due to AIDS
Sub-Saharan Africa	22.5 million [20.9 million – 24.2 million]	1.8 million [1.6 million – 2.0 million]	5.0% [4.7% – 5.2%]	1.3 million [1.1 million – 1.5 million]
Middle East and North Africa	460 000 [400 000 – 530 000]	75 000 [61 000 – 92 000]	0.2% [0.2% – 0.3%]	24 000 [20 000 – 27 000]
South and South-East Asia	4.1 million [3.7 million – 4.6 million]	270 000 [240 000 – 320 000]	0.3% [0.3% – 0.3%]	260 000 [230 000 – 300 000]
East Asia	770 000 [560 000 – 1.0 million]	82 000 [48 000 – 140 000]	0.1% [0.1% – 0.1%]	36 000 [25 000 – 50 000]
Central and South America	1.4 million [1.2 million – 1.6 million]	92 000 [70 000 – 120 000]	0.5% [0.4% – 0.6%]	58 000 [43 000 – 70 000]
Caribbean	240 000 [220 000 – 270 000]	17 000 [13 000 – 21 000]	1.0% [0.9% – 1.1%]	12 000 [8500 – 15 000]
Eastern Europe and Central Asia	1.4 million [1.3 million – 1.6 million]	130 000 [110 000 – 160 000]	0.8% [0.7% – 0.9%]	76 000 [60 000 – 95 000]
Western and Central Europe	820 000 [720 000 – 910 000]	31 000 [23 000 – 40 000]	0.2% [0.2% – 0.2%]	8500 [6800 – 19 000]
North America	1.5 million [1.2 million – 2.0 million]	70 000 [44 000 – 130 000]	0.5% [0.4% – 0.7%]	26 000 [22 000 – 44 000]
Oceania	57 000 [50 000 – 64 000]	4500 [3400 – 6000]	0.3% [0.2% – 0.3%]	1400 [<1000 – 2400]
TOTAL	33.3 million [31.4 million – 35.3 million]	2.6 million [2.3 million – 2.8 million]	0.8% [0.7% - 0.8%]	1.8 million [1.6 million – 2.1 million]

The ranges around the estimates in this table define the boundaries within which the actual numbers lie, based on the best available information.





Adults and children estimated to be living with HIV | 2009

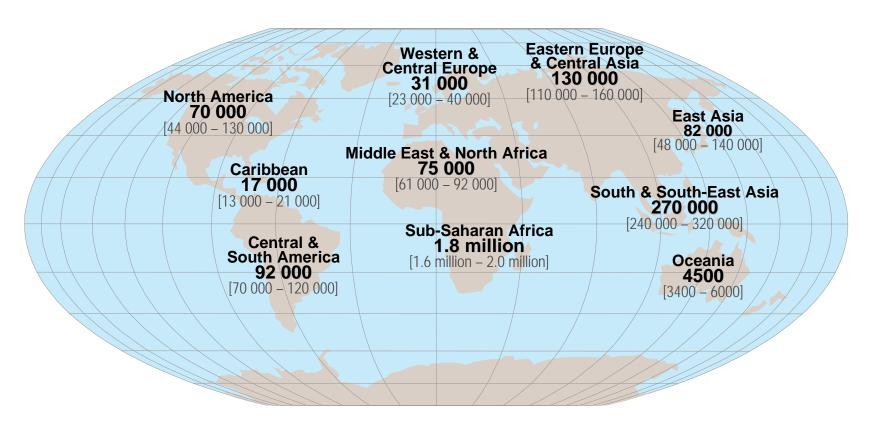


Total: 33.3 million [31.4 million – 35.3 million]





Estimated number of adults and children newly infected with HIV | 2009

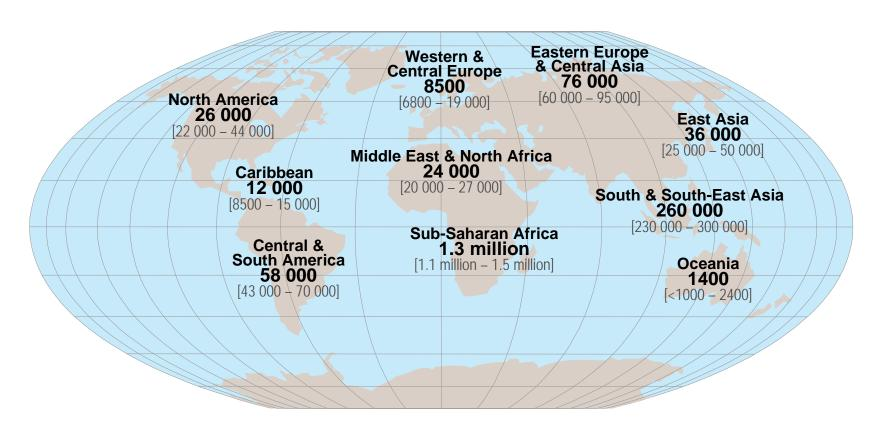


Total: 2.6 million [2.3 million – 2.8 million]





Estimated adult and child deaths from AIDS | 2009

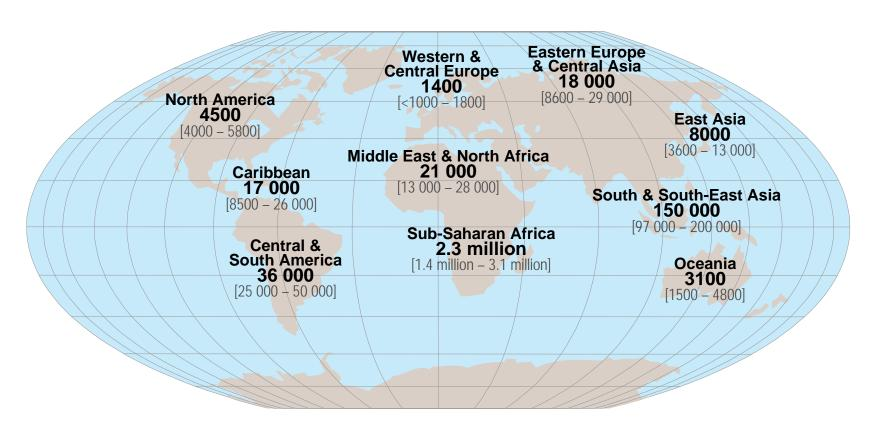


Total: 1.8 million [1.6 million – 2.1 million]





Children (<15 years) estimated to be living with HIV | 2009

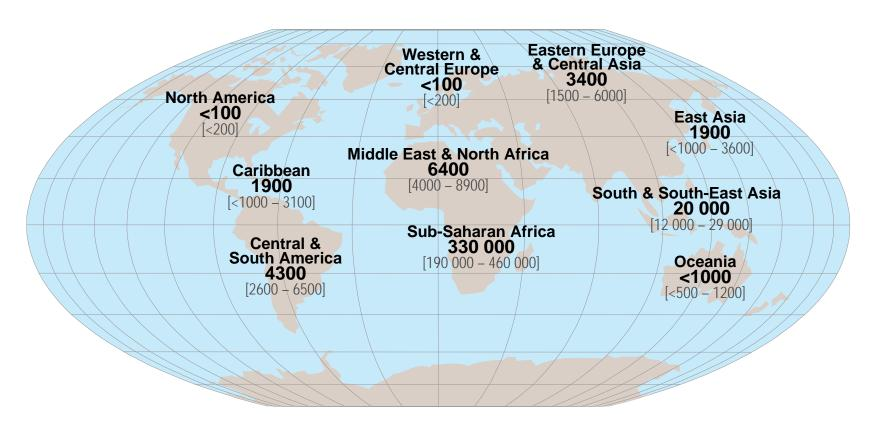


Total: 2.5 million [1.6 million – 3.4 million]





Estimated number of children (<15 years) newly infected with HIV | 2009

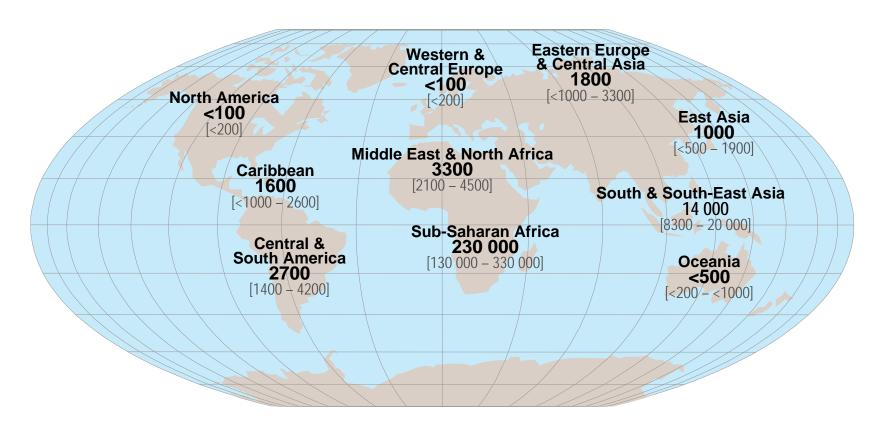


Total: 370 000 [230 000 – 510 000]





Estimated deaths in children (<15 years) from AIDS | 2009



Total: 260 000 [150 000 – 360 000]





Over 7000 new HIV infections a day in 2009

- About 97% are in low and middle income countries
- About 1000 are in children under 15 years of age
- About 6000 are in adults aged 15 years and older, of whom:
 - almost 51% are among women
 - about 41% are among young people (15-24)





2009 global HIV and AIDS estimates Children (<15 years)

Children living with HIV	2.5 million [1.6 million – 3.4 million]	
New HIV infections in 2009	370 000 [230 000 – 510 000]	
Deaths due to AIDS in 2009	260 000 [150 000 – 360 000]	



