Do you know your **HIV status?**

Percentage of women and men aged 15-49 who received an HIV test in the last 12 months and received their results.

1%

- Women
- Men


Source: Demographic and Health Surveys www.measuredhs.com

Note: Percentages based on latest available data

| Guinea | |
|----------|--|
| | |
| | |
| | |
| | |
| Liberia | |
| | |
| | |
| | |
| | |
| Mali | |
| | |
| | |
| | |
| | |
| DR Congo | |
| | |
| | |
| | |
| | |

Sierra Leone

Chad



Cameroon

Benin _____ Nigeria

Ghana

Haiti

Congo



Burkina Faso

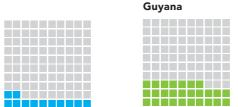


Uganda

| • guille | | |
|----------|--|--|
| | | |
| | | |
| | | |
| | | |
| | | |
| | | |
| | | |
| | | |
| | | |
| | | |

Togo





Mozambique

| Mozambique | |
|------------|--|
| | |
| | |
| | |
| | |
| | |
| | |
| | |
| | |
| | |
| | |

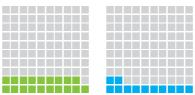
Central African Republic

| | _ | | | | | _ | | | | | |
|---|---|---|----|--|-------|---|---|---|--|---|--|
| | | | | | | | | | | | |
| | | | 11 | | | | | | | | |
| | | | _ | | _ | - | | _ | | _ | |
| | | | | | | | | | | | |
| | | | | | | | | | | | |
| | | | | | | | | | | | |
| | | | _ | | | _ | | _ | | _ | |
| | | | | | | | | | | | |
| | | | | | | | | | | | |
| - | | _ | | | | | _ | _ | | _ | |
| | | | | | | | | | | | |
| | | | | | | | | | | | |

Gambia



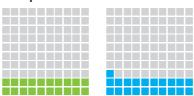
Zambia



Malawi



Ethiopia





Namibia

Kenya

Côte d'Ivoire


Zimbabwe

| | |
|--|------|
| | |
| | |
| | |
| | |

| | |
|------|------|
| | |
| | |
| | |
| | |
| | |
| | |
| | |
| | |
| | |















United Republic of Tanzania









Lesotho





Swaziland



Botswana

| - | _ | - | _ | _ | - | _ | _ | - |
|---|---|---|---|---|---|---|---|---|
| | | | | | | _ | | |
| | | | | | | | | |
| | | | | | | | | |
| | | | | | | | | |